



PORTABLE CUTTING SYSTEMS, TABLES AND FILTRATION UNIT CATALOG



TABLE OF CONTENT

PORTABLE CUTTING SYSTEMS

EX-TRACK®CNC EX-TRACK®MP1 EX-TRACK®MA1 & MA2 EX-TRACK® PA1

CUTTING TABLES

EX-TRACK® water cutting table 2000x1000 mm HERR®water cutting table 3200x1600 mm HERR® downdraft cutting table 3200x1600 mm

EXHAUSTING UNITS

Exhausting system

OTHER WORKING TABLES

Hand cutting and welding tables **Grinding tables**

A PART OF THERMACUT® **PORTFOLIO**

THERMACUT® is one of the world's leading specialists for reliable, high-performance and cost-effective plasma, oxy-fuel and laser cutting solutions.

One of its main areas of expertise is optimizing original consumables, torches and cable leads to make them more durable, reliable and cost-effective. The company boasts a unique product portfolio in terms of both its width and depth. It also focuses on innovative and particularly high-performance plasma cutting systems with an outstanding price-performance ratio, which set new standards in the market. In its development and production activities, THERMACUT® makes the most of more than 30 years of experience as a reliable partner for high-quality consumables and powerful system solutions.

EX-TRACK®CNC

The EX-TRACK®CNC portable cutting system is easy to move and thanks to simple installation, can be set-up wherever you need to cut. Dual guidance along the rail ensures the stability of the CNC unit for accurate cutting in both plasma and oxyfuel applications. A simple change to the cutting mode gives the EX-TRACK®CNC flexibility cutting different thicknesses of materials. It is possible to have both types of torches installed on the device at the same time (only one can be used at the time). To change thecutting mode, simply swap the plasma torch to an oxy-fuel torch, set a few parameters in the CNC and start cutting. The quality of the workpieces in plasma cutting is enhanced by the automatic height control of the torch, which is crucial for the quality and perpendicularity of the edges.

The unit features an integrated torch protection function against collision, integrated nesting function (multiplication of the same shape to be cut directly in the CNC), setting of different speeds for cutting holes and external shapes, internal library with fifty editable shapes, 4 GB internal memory for your cutting programs and integrated database of cutting parameters - all reasons to purchase an EX-TRACK®CNC portable system.

SPECIFICATIONS

INPUT VOLTAGE (VAC) 230 V or 120 V, 50/60 HZ, 180 W, 0.5 A MAX. POSITION SPEED up to 3 000 mm/min (118 ipm) VERTICAL STROKE 100 mm (4 inch) with motorized lifter OXY-FUEL CUTTING RANGE up to 100 mm (4 inch) PLASMA CUTTING RANGE up to 35 mm (1 3/8 inch) CNC INTERFACE yes

TORCH HEIGHT CONTROL arc voltage height control

CUTTING AREA 3 050 × 1 525 mm (10 × 5 ft) / 2000 × 1 000 mm (3.28 × 6.56 ft)

TORCH INCLUDED yes / oxy-fuel

NESTING SOFTWARE yes / included

PACKAGING 2 boxes

TOTAL WEIGHT 165/140 kg



ORDERING INFO FOR EX-TRACK® CNC WITH STANDARD OXY-FUEL TORCH

Description	Configuration	Part No.
EX-TRACK*CNC 1 525 × 3 050/230 VAC/CE/PA-ready/OXY	with oxy-fuel torch	EX-0-707-002
EX-TRACK*CNC 1 000 × 2 000/230 VAC/CE/PA-ready/OXY	with oxy-fuel torch	EX-0-707-003

CUTTING SYSTEM

ACCESSORIES ACCESSORIES

EX-TRACK® OXY-FUEL UPGRADE KIT

- Integrated manometers achieve enhanced precision in gas pressure settings
- High performance cutting
- Special o-rings prevent mixing of gas
- Quick-change system
- Changeable injector

- Separate parts (torch + valves + manometers)
 Posibility to cut with propane or acetylene
 Consumables line: MESSER® GRICUT® 9230-PMYF (propan) and VADURA® 9215A (acetylene) (for ordering info please check our OXY-FUEL catalog)

For more info check the operator manual.



CONTENT OF THE KIT

- EX-TRAFLAME® PRO torch
- 5pcs cutting nozzle 25-40 mm
- 1 pc heating nozzle 3-100 mm
- Operator manual



EX-TRACK® DISPLAY PROTECTION COVER


Say goodbye to the burnt and dusty display of the CNC unit. The spray of molten material with a temperature of up to 2 500 °C can destroy the display and keyboard of your CNC unit during burning. A damaged display is then difficult to read, and settings on a burnt keyboard can be an operator's nightmare. Our transparent cover made of 3 mm plexiglass can protect the keyboard and display and thus save a lot of money when replacing it.



Description	Part No.
EX-TRACK® oxy fuel upgrade kit	EX-0-717-001
Display protection cover polycarbonate 3 mm	EX-0-717-002

EX-TRACK® MP-1

EX-TRACK® MP- 1 is a portable plasma cutting tractor designed for cutting strips, performing bevels, or cutting circles with the flexibility to set a stable cutting speed and movement direction. These customizable settings help provide excellent cut quality. The machine includes two straight rails, each measuring 1.8 m in length. For longer cuts, additional rails can be ordered separately. The circle rail allows cutting circles of various diameters. Paired with our EX-TRAFIRE® plasma power supplies, you'll have a plug-and-play cutting solution for efficient and precise operations.



PORTABLE CUTTING SYSTEMS



INPUT VOLTAGE 230 V AC / 50 Hz **DIMENSIONS** 440 × 205 × 125 mm

WEIGHT 9 kg

CUTTING SPEED 80-2 400 mm /min

POSSIBLE CUTTING THICKNESS 5-40 mm of Mild steel

BEVELING up to 45° (max 30 mm thickness of M.S.)

MAX. TORCH DIAMETER 35 mm

POWER CORD 10 m

SCOPE OF DELIVERY EX-TRACK®MP-1, 2 × straight rail 1,8 m, power cord, operator manual

Description	Part No.
EX-TRACK®MP1/240 VAC/CE/straight cutter plasma	EX-0-704-004
EX-TRACK® tractors straight rail 1,8 m	EX-0-704-101
EX-TRACK® tractors circural rail	EX-0-704-102
EX-TRAFIRE® remote controller	EX-0-803-005

PORTABLE CUTTING SYSTEMS


EX-TRACK® MA-1& MA-2

EX-TRACK®MA-1 and MA-2 are portable oxy-fuel cutting tractors for cutting strips, doing a bevel or cutting a circles with a possibility to set stable cutting speed and direction of the movement. Thanks to these settings you are able to achieve great cut quality.

EX-TRACK®MA-1 contains one oxy-fuel torch. EX-TRACK®MA-2 contains two oxy-fuel torches.

With the machine you will get a two pieces of straight rail with lenght 1,8 m. For a longer cuts you can order more rails as separate items. With our circle rail you are able to cut circles with different diameters. Included oxy-fuel torches are determined for the cutting with propane.





SPECIFICATIONS

INPUT VOLTAGE 230V AC / 50 Hz DIMENSIONS 440 × 205 × 125 mm

WEIGHT 10 kg

CUTTING SPEED 80-800 mm /min

POSSIBLE CUTTING THICKNESS 5-90 mm of Mild steel

BEVELING up to 45°

POWER CORD 10 m

SCOPE OF DELIVERY EX-TRACK®MA-1 (or MA-2), 2 × straight rail 1,8 m, power cord 10 m, operator manual, oxy-fuel starting kit* with nozzles type #1, #2, #3, basic tool kit

Description	Part No.	Description	Part No.	
EX-TRACK®MA-1/240 V AC/CE/1-OXY/straight cutter	EX-0-704-002	Cutting nozzle propane 0 (5-10 mm)	EX-0-708-018	
EX-TRACK®MA-2/240 V AC/CE/2-OXY/straight cutter	EX-0-704-003	Cutting nozzle propane 1 (10-20 mm)	EX-0-708-019	
EX-TRACK® tractors straight rail 1,8 m	EX-0-704-101	Cutting nozzle propane 2 (20-35 mm)	EX-0-708-020	
EX-TRAFIRE® circular rail	EX-0-704-102	Cutting nozzle propane 3 (35-60 mm)	EX-0-708-021	
Cutting nozzle propage 00 (1-5 mm)	FX-0-708-017	Cutting nozzle propane 4 (60-90 mm)	EX-0-708-022	

^{*}In case of order EX-TRACK®MA-2 the oxy-fuel starting kit will be doubled

PORTABLE CUTTING SYSTEMS

SPECIFICATIONS

WHOLE PACKAGE WEIGHT 12 kg DEVICE DIMENSIONS 325 × 325 × 425 mm **TYPE OF APPLICATION** oxy-fuel cutting

TYPE OF OPERATION manual

EFFECTIVE PIPE CUTTING DIAMETER * 108-600 mm

CHAIN LINKS 80 links

MATERIAL THICKNESS 5-90 mm

GROOVE SHAPE I-shape, V-bevel

RANGE OF VERTICAL TORCH MOVEMENT 50 mm

RANGE OF LATERAL TORCH MOVEMENT 100 mm

PERMISSIBLE FUEL GAS propane

MAX. GAS INLET PRESSURE propane - up to 3 bar / 43.5 PSI

oxygen - up to 10 bar / 145 PSI

* After the installation of two larger wheels it is possible to cut pipes with a diameter of 80-108 mm.

ORDERING INFO

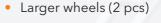
Description	Part No.
EX-TRACK® PA-1/CE/1-OXY/pipe cutter	EX-0-704-005
Cutting nozzle propane 00 (1-5 mm)	EX-0-708-017
Cutting nozzle propane 0 (5-10 mm)	EX-0-708-018
Cutting nozzle propane 1 (10-20 mm)	EX-0-708-019
Cutting nozzle propane 2 (20-35 mm)	EX-0-708-020
Cutting nozzle propane 3 (35-60 mm)	EX-0-708-021
Cutting nozzle propane 4 (60-90 mm)	EX-0-708-022


EX-TRACK®PA-1 is a portable cutting system designed for cutting mild steel tubes using an oxy-fuel torch. With this device you can cut pipes up to 600 mm diameter (with included chain) and with wall thicknesses up to 90 mm and manually control the whole cutting process - no electricity needed. PA-1 is a handy cutting tool for use on construction sites, and in workshops, where it is necessary to cut tubes, make a bevel, etc. Guard your device against damage with the addition of a flashback arrestor. Two larger wheels provided in the package enhance versatility and enable the cutting of tubes with diameters smaller than 108 mm - simply switch the wheels for seamless adaptation. The clutch leveler facilitates swift movement to your desired cutting spot, streamlining the process.

Experience a significant speed boost in tube cutting with the EX-TRACK®PA-1 compared to using a standard grinder, resulting in a notably smoother cut surface. The entire device is designed for easy assembly and user-friendly operation. Additionally, benefit from the included oxy-fuel consumables starter kit and basic assembly tools.

CONTENT OF THE KIT

- EX-TRACK®PA-1 device body
- Gas distributor including hoses and torch assembly
- Tip for propane (3 pcs type 1, 2, 3)
- Open wrenches (2 pcs)
- Consumables cleaning toolkit (needles)
- Gas fittings
- Horizontal torch holder
- Vertical torch holder
- Chain (80 links)
- Operator manual





FOR CUTTING WATERTABLE

STABLE, DURABLE AND STURDY TABLE

WITH WATER PAN FOR CUTTING WITH ALMOST NO FUMES!

Draining valve

The Water Cutting table suitable for EX-TRACK®CNC cutting system is equipped with drain valve, size 5/4".

Replaceable grid

Easy cleaning of water pan after the cutting due to replaceable slats, which you can remove one by one.

Sturdy, stable construction

Eight legs with adjustable height give sturdy, stable construction for excelent work with EX-TRACK®CNC cutting system.



SPECIFICATIONS

TABLE WEIGHT (WITHOUT WATER AND CNC UNIT) 280 kg WEIGHT OF THE GRID (27 INDIVIDUAL SEGMENTS) 40,5 kg MAX. LOAD CAPACITY FOR CUT MATERIAL 550 kg TOTAL TABLE WEIGHT INCL. MATERIAL AND WATER 1 049 kg **DIMENSIONS (L × W × H)** 2070 × 1 630 × 860 mm **USABLE WORK SURFACE FOR MACHINE CUTTING 2 000 × 1 000 mm**

ORDERING INFO

Description	Part No.
EX-TRACK® water table 1 000 × 2 000	EX-0-716-002
Slats set for water table 1 000 × 2 000 *	EX-0-713-030
EX-TRACK®CNC-1 500 W 1 000 × 2 000/230 VAC/CE/PA-ready/OXY	EX-0-707-003

* Spare part

SUITABLE FOR EX-TRACK®CNC 2000 × 1000 **CUTTING SYSTEM**

3000

THERMACUT

CUTTING TABLES



SOLUTION FOR PORTABLE CUTTING SYSTEMS

The water-cutting table from the CT-PORW series is a stationary solution for plasma cutting and flame cutting metal. Cut particles and slag generated during the cutting processes are collected and bound in the water. This reduces emissions.

HERR® water table is a great variant for the customer, who wants to use EX-TRACK®CNC, but has less space in the workshop or wants to invest less money for the fully working system.

Robust construction, stainless steel water tray, adjustable feet for proper leveling of the table, big draining valve for fast draining of the polluted water, replaceable slats - all those features you can find on HERR® water table. The whole grid with slats is easy to lift thanks to crane eyes. Ensuring proper grounding for all metal table components is standard practice. Utilizing water during plasma cutting effectively captures and contains nearly all toxic fumes, ensuring a safe working environment for the operator when using this type of water table.

SPECIFICATIONS

DIMENSIONS (L × W × H) 3 245 × 2 180 × 650-750 mm

MAXIMUM CUTTING AREA 3 000 × 1 500 mm

TOTAL TABLE WEIGHT 830 kg

WATER TANK CAPACITY 1 000 |

RECOMMENDED MAX. WATER FILL LEVEL 20 mm below the lower edge of the workpiece (max. 800 l)

MAX. SHEET THICKNESS 40 mm

MAX. LOAD 400 kg/m², 1 500 kg with even weight distribution across the entire area

ORDERING INFO

HERR® water table 1 600 × 3 200

Part No

EX-0-714-011



SOLUTION FOR PORTABLE CUTTING SYSTEMS

Beside the cutting machine, the cutting tool and the steel used for manufacturing, the cutting table is an important investment. The structure of the cutting table must be well designed and durable for achieving quality cutting by efficiently and effectively removing the dust and contaminated air from the cutting process. In order to offer the best plan to help the customer to solve their dust problem, the customized service of HERR® PorVent table combination is also available. HERR® combines cutting table and the exhaust system perfectly together to achieve the ultimate goal - the protection of work force and increase in productivity.

HERR® also offers a complete system which consists of cutting table, filter system, fan and pipes. Besides those merits, HERR® cutting table is also easy to install and maintain, and energy efficient. HERR® only uses quality components to manufacture the PorVent down draft cutting table. The tables fulfill all requirements of a functional cutting table. Due to the modular design, the PorVent tables are easy to transport, install and can even be expanded to adjust the increasing workload. The PorVent down draft table uses long lasting components like copper pipes and two way air cylinders. The specially designed exhaust channels and flaps are crafted to minimize the reliance on compressed air and fan power. This, in turn, lowers your operational costs and enhances productivity.

SPECIFICATIONS

DIMENSIONS (L × W × H) 3 200 × 2 120 × 650 - 670 mm

MAXIMUM CUTTING AREA 3 000 × 1 500 mm

EXTRACTION SECTIONS 4 × 750 mm

TOTAL TABLE WEIGHT approx. 870 kg

THICKNESS OF THE CUTTING RIDGES 3 mm

OPENING OF THE EXTRACTION FLAPS pneumatic

of Elithoof The Extraction of End opinedinate

COMPRESSED AIR REQUIRED 5-6 bar @ 140 lpm, clean, oil-free

MAX. LOAD 400 kg/m², 1 500 kg with even weight distribution across the entire area

ORDERING INFO

Description	Part No.
HERR® downdraft table 1 600 × 3 200 for EX-TRACK®CNC	EX-0-714-004

ACCESSORIES

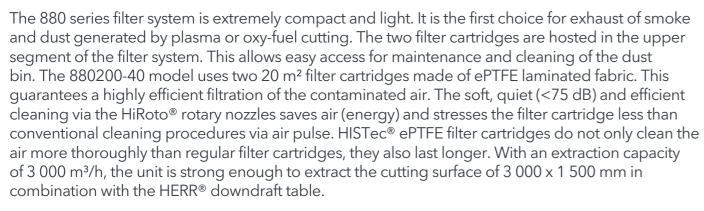
Description	Part No.
Grid for cutting small parts	EX-0-713-028




17

EXHAUSTING UNIT







SPECIFICATIONS OF THE 880200-40 UNIT

AIR VOLUME max. 3 000 m³/h **WEIGHT** 495 kg **OPERATING VOLTAGE 380-400 VAC RATED CURRENT (A)** 5,9-7,1 **MOTOR OUTPUT** 2 × 1,5 kW

FREQUENCY 50 Hz **MOTOR** 3 phase **CONTROL VOLTAGE 24 VAC DUTY CYCLE** 100 % COMPRESSED AIR 5-6 bar @ 140 lpm

Description	Part No.
Central extraction system; 3 000 m³/h; 1,5 kW; 3 x 400 V; 50 Hz; 40 m² filter surface; 1 200 x 800 x 2 445; 495 kg	EX-0-710-001
Piping kit for connecting exhausting unit with the downdraft table	EX-0-714-002
Replacement filter cartridge ePTFE, 20 m ²	EX-0-711-001

WORKING TABLES

HERR® working tables provide a solution to the dust extraction, which is especially suited to the needs of portable cutting machines and other types of metalworking. Dust and exhaust gases are drawn through the table into a central pipe system at the end of it the filter system is located. The table helps here also in the separation of sparks and embers. Coarse dust, pieces of slag and workpiece residues fall into a simple to be emptied container.

Through the use of the work table the hazards by sparks, slag and metal splinters can be better controlled and minimized. The work support of the table can easily be removed and replaced, if it is worn out.

HERR® work table with integrated suction is available in different dimensions, it adapts thus flexible to your needs. The air outlet \emptyset 160 mm can be connected on the left or right side.



ORDERING INFO

Description	Part No.
HERR® hand plasma cutting table (L × W × H) 800 × 600 × 800; air volume demand 2 000 m³/h	EX-0-716-030
HERR® hand plasma cutting table (L \times W \times H) 1 200 \times 600 \times 800; air volume demand 2 200 m³/h	EX-0-716-031
HERR® hand plasma cutting table (L × W × H) 1 200 × 800 × 800; air volume demand 2 500 m³/h	EX-0-716-032

OTHER WORKSHOP TABLES

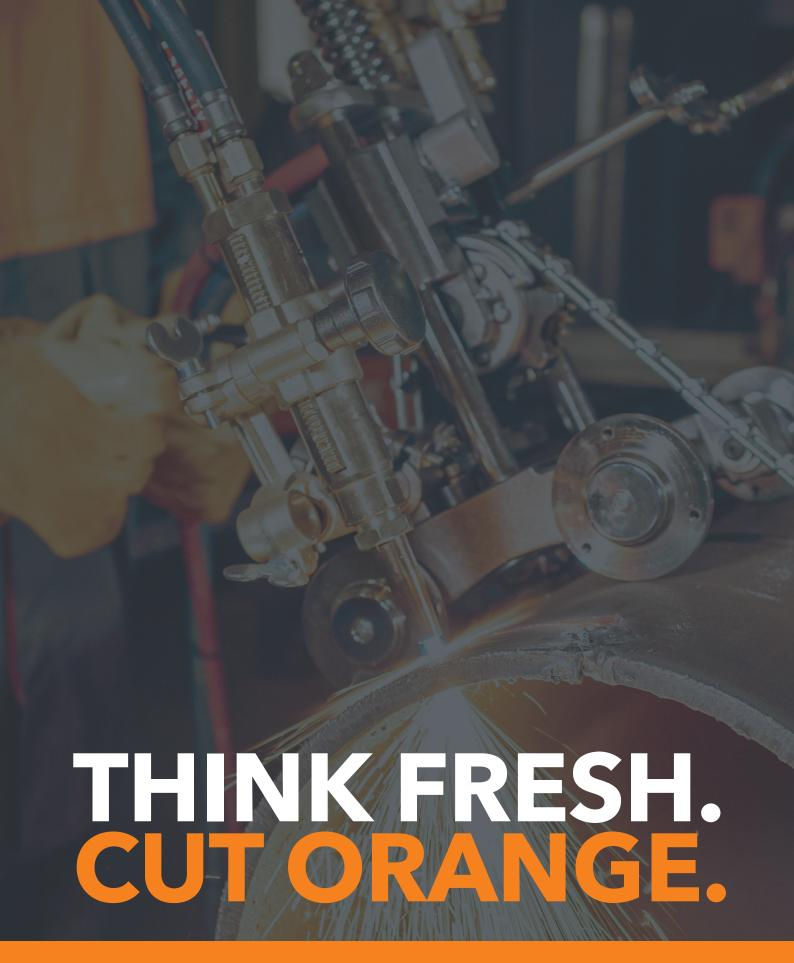


GRINDING TABLE

The HERR® grinding table helps to catch the sparks, metal splashes and dust occurring during grinding and polishing. The harmful dusts are thereby fed into a pipe system which ist connected to central filtering system. Pipe connection is Ø 250 mm.

HERR® grinding table has a modular design. By adding modules to the work surface it can arbitrarily be extended. The winged doors on either side and the top cover can be opened to allow access for large workpieces. The grinding table was designed for a wide range of applications in the welding workshop or in training institutions. Thanks to working height 810 mm and table depth 750 mm is work on the grinding table really comfortable.

Description	Part No.
HERR® grinding table (L × W × H) 1 010 × 1 000 × 1 700; air volume demand 2 000 m³/h	EX-0-716-040
HERR® grinding table (L × W × H) 1 510 × 1 000 × 1 700; air volume demand 3 000 m³/h	EX-0-716-041



follow #EXTRACK

f You in O